NAME:	DATE:
HISTORY: World War 2	

HISTORY

World War 2

It is not necessary to carry out all the activities contained in this unit

Please see *Teachers' notes* for explanations, additional activities, and tips and suggestions.

Theme	World War 2	
Level	A1 – B1	
Language focus	Key vocabulary, word identification, grammar, use of student's own language.	
Learning focus	Using History textbooks and accessing curriculum content and learning activities.	
Activity types	Matching, word identification, structuring sentences and text, cloze, multiple choice, reading comprehension, categorising vocabulary, recording learning, developing a learning resource.	
Acknowledgement	Extracts from <i>History Revision for Junior Certificate</i> . Desmond O' Leary. Gill & Macmillan.	
	We gratefully acknowledge Gill & Macmillan for the right to reproduce text in some of these activities.	
Learning Record	A copy of the Learning Record should be distributed to each student.	
	Students should:	
	 Write the subject and topic on the record. 	
	Tick off/date the different statements as they complete activities.	
	Keep the record in their files along with the work produced for this unit.	
	4. Use this material to support mainstream subject learning.	

Making the best use of these units

- At the beginning of the class, make sure that students understand what they are doing and why. 'We are doing the exercise on page (12) to help you to remember key words / to help your writing skills / to help with grammar' etc.
- You can create your personal teaching resource by printing these units in full and filing them by subject in a large ring binder.
- Encourage students to:
 - Bring the relevant subject textbooks to language support class. It
 does not matter if they have different textbooks as the activities in
 these units refer to vocabulary and other items that will be found in all
 subject textbooks. These units are based on curriculum materials.
 - o Take some **responsibility for their own learning** programmes by:

Developing a **personal dictionary** for different subjects, topics, and other categories of language, on an on-going basis. This prompt is a reminder.

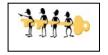


Recording what they have learnt on the *Learning Record*, which should be distributed at the start of each unit.



Keeping their own **files** with good examples of the work produced in language support for different subjects and topics. This file will be an invaluable **learning resource** in supporting mainstream learning.

 Don't forget that many of the activities in these units are suitable as homework tasks, for self-study, or for use in the subject classroom with the agreement of the subject teacher.



Indicates that answers may be found at the end of the unit.

NAME:	DATE:
WOTODY W 11144 A	

Keywords

The list of keywords for this unit is as follows:

Nouns

aircraft Verbs important independent allies to achieve army/armies **Japanese** to advance battle to attack national campaign to believe peaceful carriers to bomb Russian casualties to capture severe civilians to clash state colonies to conquer swift communism to control total to crush victorious convoy

convoy
counter-attacks
defeat
empire
evacuation
execution
forces
forces
to crush
to declare
to defeat
to evacuate
to fight
to force
to hold out
to invade

government to kill to negotiate independence to occupy invaders to overthrow invasion to partition negotiations

operation to retreat to surround partisans to surrender peace soldiers Adjectives

submission

tactics
turning-point
victory
war
warship
wannens
British
civil
civilian
enormous
free

weapons German winter heavy

Adverbs fiercely

Proper names

Allies Axis Blitzkrieg **Britain** Europe France Germany Hiroshima Hitler Japan Leningrad Moscow Normandy the Pacific Pearl Harbour Stalingrad **USA**

Other against

USSR

atomic

NAME:	DATE:
HISTORY: World War 2	

Vocabulary file 1

This activity may be done in language support class or in the mainstream subject classroom.

Word	Meaning	Word in my language
campaign		
casualties		
defeat		
freedom		
invaders		
invasion		

Get your teacher to check this and then file it in your resource folder so you can use it in the future.

NAME:	DATE:	
HISTORY: World War 2		

Vocabulary file 2

This activity may be done in language support class or in the mainstream subject classroom.

Word	Meaning	Word in my language
partisans		
soldiers		
victory		
to advance		
to attack		
to bomb		

Get your teacher to check this and then file it in your resource folder so you can use it in the future.

NAME:	_ DATE:
HISTORY: World War 2	

Vocabulary file 3

This activity may be done in language support class or in the mainstream subject classroom.

Word	Meaning	Word in my language
to negotiate		
to occupy		
to surrender		
atomic		
civilian		
peaceful		

Get your teacher to check this and then file it in your resource folder so you can use it in the future.

NAME:	DATE:

Level: all

Type of activity: whole class

Focus: vocabulary, spelling,

dictionary, writing

Suggested time: 10 minutes

Activating students' existing knowledge

Use a spidergram to activate students' ideas and knowledge on the key points in this chapter. See **Teachers' Notes** for suggestions.

Possible key terms for the spidergram:

peace and war

- Invite students to provide key words in their own languages.
- Encourage dictionary use.
- Encourage students to organise their vocabulary into relevant categories (e.g. meaning, nouns, keywords, verbs etc.).

Students should record vocabulary and terms from the spidergram in their personal dictionaries.

NAME:	 DATE:

Level: A1

Type of activity: pairs or

individual

Focus: vocabulary, spelling,

dictionary

Suggested time: 30 minutes



Working with words

1. Tick the correct answer



1	04584
	XXXX
8	War.

 a)	this	is	α	trair

b) this is a battle

c) this is a coat

d) this is a fishing boat

a) this is a river

b) these are soldiers

c) this is a computer

d) this is a sharpener

2. Find these words in your textbook.

Write your own explanation for these words. Then write the word in your own language. Use your dictionary if necessary.

Word	Page in	Explanation	In my language
	textbook		
allies			
civilians			
invasion			
victory			



Check that these key words are in your personal dictionary.

NAME:	DATE:

Level: A1

Type of activity: pairs or

individual

Focus: vocabulary, basic

sentence structure

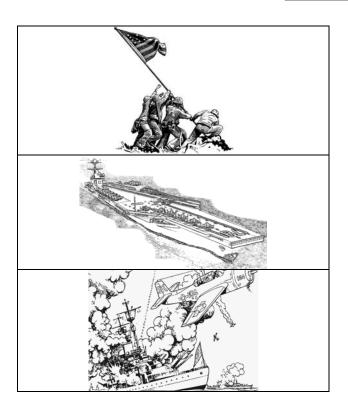
Suggested time: 30 minutes

Picture Sentences



1. Tick the correct answer

- a) This is a railway station.
- b) These soldiers are celebrating victory.
- c) This is a mountain.
- a) This is an aircraft carrier.
- b) These are books.
- c) This is an animal.
- a) These are computers.
- b) This is a war.
- c) This is a parade.



2. Put these words in the correct order to form sentences.

in Germany Poland invaded 1939	
1940 Hitler France attacked in	
bombed planes German cities British	

NAME: HISTORY: World	Mov 2	DATE:	
Level: A1/A2 Type of activity: individual		vocabu	word identification, lary sted time: 20 minutes
	Odd	One Out	
1. Circle the we each line. Example: app		not fit with the	other words in
bomb	car	war	weapon
tanks	rifles	friendship	aircraft
France	Poland	Norway	USA
victory	surrender	victorio	ous win
	rds in your textbo s. Use a dictionary	•	n in short sentences
to declare			
to crush			
to negotiate			

Check that these key words are in your personal dictionary.

to surround _____

to retreat

NAME:	DATE:	
NAME: HISTORY: World War 2		
: A2 / B1 of activity: individual		Focus: key vocabulary, writing descriptive text Suggested time: 40 minutes
	listory Keywords	
 Fill in the missing lette On the line beside each want adjective or a verb. 	·	
E_r_p		
J_p_n		
b_m		
i_v_d		
Write as many words a minutes!	s possible related to V	Vorld War 2. You have 3
		

NAME:	DATE:
LUCTORY W. LINK	

Level: A1 / A2

Type of activity: Pairs or

individual

Focus: key vocabulary, pronunciation, spelling

Suggested time: 20 minutes



Unscramble the letters

1.	People who fight in wars Answer	SLODERSI	Look at each word as you write the answer.
2.	Bombs were dropped on Pearl	HRRABUO	Is your <u>spelling</u> correct?
	Answer	 	Can you <u>pronounce</u> the word?
3.	An Asian country	AJPNA	Do you know what the word <u>means</u> ?
	Answer		
4.	A type of weapon	вмво	Have you got this word in your personal dictionary?
	Answer		dictional yr

Solve the secret code

English=	A	В	۵	Е	L	I	Ν	M	0	5	T	U
Code=	В	X	>	F	G	Q	R	0	L	Ε	A	W

example: (code) EAWYFRA = STUDENT (English)



XBAAGF =

NAME:	DATE:
LUCTORY W. LINK	

Level: A2 / B1

Type of activity: pairs or

individual

Focus: reading comprehension, extracting meaning from text,

vocabulary

Suggested time: 40 minutes



Completing sentences

Fill in the blanks in these sentences. Use words from the Word Box below.

War in Euro	pe				
1939: The	Germans	Poland	in a swift	campaign using	
Blitzkrieg t	actics. They then parti	tioned Polar	nd with the l	JSSR.	
1940: The 6	Germans occupied Denn	nark, Norwa	y, The Low (Countries and	
France. Bri	tish troops were force	ed to	fron	n Dunkirk. Later	
that year, o	a German attempt to $_$		Britain into	submission was	
defeated in	the Battle of Britain.				
1941: The	Germans occupied the	e Balkans ai	nd then inv	aded the USSR	
(Operation	Barbarossa). They ca	iptured larg	ge areas of	the USSR but	
failed to ta	ke either Leningrad or	Moscow. Th	ne severe Ru	ıssian winter and	
Russian cou	nter-attacks caused th	ne Germans	very heavy_	The	
Germans de	clared war on the USA	after their	¹	_, the Japanese,	
attacked th	ie US base at Pearl Har	rbour.			
Word Box	•	casual lies e	ties evacuate	bomb	
	erent past tenses when to these two categories:	alking about 1	the past. Finc	l verbs in this text	
Simple past tense Passive form					
conquered were forced					

NAME:	 DATE:	

Level: A2 / B1

Type of activity: individual

Focus: key vocabulary, topic

information, reading

comprehension, multiple choice **Suggested time:** 30 minutes

Multiple choice Read the text below and choose the best answers.



The Germans declared war on the USA after their allies, the Japanese, attacked the US base at Pearl Harbour.

1942: The Germans attacked the important industrial city of Stalingrad but sustained enormous casualties before they captured it.

1943: Russian forces then surrounded the Germans in Stalingrad and forced them to surrender. This was the Germans' first major defeat and they never recovered. Since 1940, Axis and British forces fought one another to control the Suez Canal. The Axis were defeated at El Alamein (1942) and surrendered at Tunis (1943). The Allies then invaded Italy. Though the Italians overthrew Mussolini and joined the Allies, German forces held out in Italy until 1945.

1. Who	did th	e Germans declare wo	ar on?		
	a)	France		b)	Ireland
	c)	USA		d)	Spain
2. Whi	ich US	base did the Japanes	e attac	k?	
	a)	Rialto Bridge		b)	Pearl Harbour
	c)	Ohio		d)	Chicago
3. Whi	3. Which city did the Germans attack in 1942?				
	a)	Dublin		b)	Paris
	c)	Stalingrad		d)	Lisbon
4. Did the Russian forces surround the Germans?					
	a)	Yes	b)	No	
5. Did the allies invade Italy?					

Yes

a)

Note the different reasons for using capital letters in this

text. Give examples.

b)

No

NAME:	DATE:

Level: A2 / B1

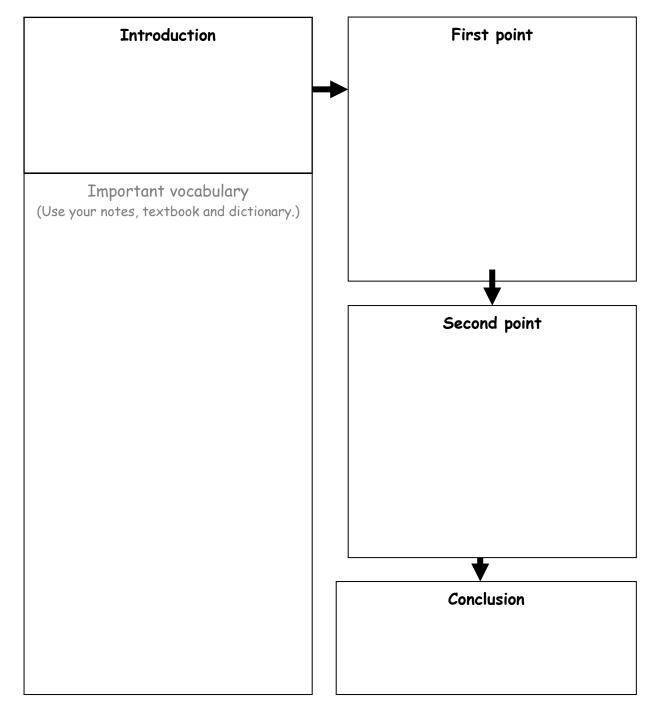
Type of activity: pairs / individual

Focus: vocabulary, structure, planning and creating text **Suggested time:** 40 minutes

You are going to have a class debate on the topic 'War is necessary for peace'.

Some students should prepare an argument in favour of this statement and others prepare to speak against it.

Use your keyword list and textbook to help you prepare your argument. First plan what you are going to say by making notes on this chart:



NAME:HISTORY: World War 2	DATE:		
Make notes to help you make your speech.			

When your teacher has checked this, file it in your folder so you can use it in the future.



NAME:	_ DATE:
HISTORY: World War 2	

Level: A2/B1

Type of activity: individual

Focus: past simple tense Suggested time: 30 minutes

Grammar points

1. The past simple tense

The past tense is usually made by adding -ed to the root of the verb. It is used to talk about something that is finished now.

For example: In that year, the army marched for two days. Fill in the grid.

Verb	Past simple tense
to attack	attacked
to believe	
to recover	
to surround	
to invade	
to force	

2.	Put the verbs in the past simple tense in these sentences.		
•	World War 2nations.	(to involve) a majority of the world's	
•	The war	(to start) in September 1939 when (to invade) Poland.	
•	Britain and France then Germany.	(to declare) war on	
•	In 1943 Russian forces Germans in Stalingrad.	(to surround) the	
•	Germany after the attack on Pearl Harbon	_ (to declare) war on the United States ur.	
•	The war	_(to continue) for six years.	
3.	In some verbs the spelling chang For example: to smile smile	•	

Write the past simple tense of some verbs from this unit. Be careful with the spelling! Check your dictionary or textbook.

studi**ed**

to study

to eat

ate

to achieve	to control
to negotiate	to occupy
to declare	to overthrow
to fight	to hold out

NAME:	DATE:
HISTORY: World War 2	

Level: A2/B1

Type of activity: individual / pair

Focus: using the imperative to give instructions or directions **Suggested time:** 45 minutes

Giving instructions or directions



When we give instructions or directions to another person we use the Imperative form of the verb. We make this by removing 'to' from the verb.

For example: to run run!

Match the problems in column A with instructions in column B.

A	В	
I don't understand the homework question.	Shut the window.	
It's very cold here.	Get a drink of water.	
I'm thirsty.	Hurry up.	
I'm going to be late for class.	Buy her a present.	
Today is my sister's birthday.	Ask the teacher.	

Now you are going to write instructions for a friend. Your friend is going to visit you after school, because you are sick. Write out the instructions from school to your home.

NAME:	DATE:
HISTORY: World War 2	

Levels A1 and A2

Alphaboxes

Using your textbook, find <u>one</u> word beginning with each of the letters of the alphabet. Write the word in the relevant box. You could also write the word in your own language

your own language.			
α	b	С	
d	е	f	
g	h	i	
j	k	1	
m	n	0	
p	q	r	
S	†	u	
V	w	xyz	

Do you understand all these words?



Get your teacher to check this, then file it in your folder so you can use it in the future.

NAME:	DATE:



Word search

Find the words in the box below. When you have found all the words, write each word in your own language.

I	С	F	R	Ε	Ε	D	0	Μ	0	U	С	0	Μ	Μ	U	Ν	Ι	S	Μ
У	Ε	X	Z	Z	Н	Z	V	X	V	S	J	Μ	R	L	Ρ	Α	С	Т	Q
D	С	Ι	V	Ι	L	Ι	Α	Ν	S	Ρ	D	Q	В	Ν	Ρ	Μ	С	F	S
V	Ε	С	Α	S	U	Α	L	Т	Ι	Ε	S	0	Ι	Α	R	Т	Α	L	Ζ
Κ	1	1	Т	Н	Ε	X	Ε	C	U	Т	Ι	0	Ν	U	Μ	R	Ι	Н	W
T	Α	W	G	Τ	Ι	Ν	V	Α	S	Ι	0	Ν	V	Н	Ρ	F	Ρ	Μ	W
У	С	F	Ν	Ε	G	0	Т	Ι	Α	Т	Ι	0	Ν	S	D	Μ	У	X	G
Ρ	Ρ	Α	R	T	Ι	S	Α	Ν	S	W	W	Н	Ι	X	В	У	Μ	D	Н
D	1	R	Q	V	S	Ε	Μ	Ρ	Ι	R	Ε	L	X	Μ	Z	S	Κ	U	G
Ι	Ν	V	Α	D	Ε	R	S	У	Н	Α	Н	С	Ρ	Ε	Α	С	Ε	Ρ	W
	_	_	_		_		_		_	_	_	_		-		_	_	_	_
D	Ε	F	Ε	Α	T	У	D	Α	R	Ρ	D	F	Н	J	Ν	С	D	G	R
L	E G	W		U													V		Р О
D L V		W	У		У	С	U	С	0	Ν	V		У		D	С			0
L	G	W	У	U L	у О	C N	U I	C E	0 5	Ν	V H	0	y T	H R	E	С	V	D	0
L V	<i>G</i> Z O	W C	O A	U L	О У	C N R	U I S	<i>C</i> E Z	0 5 <i>c</i>	N D P	V H	<i>O</i> <i>A</i> P	y T	H R I	D E C	C D R	V K	ООВ	0 5
L V S	<i>G</i> Z O	W C L	A O D A	U L I U	Y O E Q	CZRO	U I S G	<i>c</i> E Z O	O S C P	Z D P E	V H X R	<i>O A P A</i>	У Т М Т	H R I	D E C O	C D R	V K I V	ООВС	0 5 P
L V S J	<i>G</i> Z O X	У С М	I O D A	U L I U	Y O E Q D	CNROE	U I S G P	<i>C</i> E Z O E	0 5 C P N	Z D P E D	V H X R	O A P A N	у Т М Т С	H R I	DECOC	CDRZ	V K I V A	D Q B C T	O S P K
0 S 1 C S L S L S L S L S L S L S L S L S L S	<i>G</i> Z O X V	D C L D W	У О О У І Q	U L I U N	> 0 m Q o >	CNROEA	U I S G P C	<i>C</i>	O S C P N A	N D P E D T	V H X R E I	O	Y T M T C N	H R I E Y	D E C O C I	CDRZW	V K I V A M	DQBCTU	0 5 P K U
N S J Q W	<i>G</i> Z O X V T	В С Г О	YODYIQD	ULIUNE	YOEQDVX	CZROEAQ	U I S G P C I	<i>C</i> E Z O E U Z	OSCPNAU	N D P E D T L	V H X R E I L	0 A P A N O W	Y T M T C Z H	H R I E Y	D E C O C I O	CDRZWD	V K I V A M C	DQBCTU	0 S P K U U

CASUALTIES	DEFEAT	GOVERNMENT	OPERATION	
CIVILIANS	EMPIRE	HATRED	PACT	
COLONIES	EVACUATION	INDEPENDENCE	PARTISANS	
COMMUNISM	EXECUTION	INVADERS	PEACE	
CONVOY	FORCES	INVASION	SOLDIERS	
COUNTERATTACKS	FREEDOM	NEGOTIATIONS		

Play Snap Make Snap cards with 2 sets of the same keywords. See Notes for teachers for ideas about how to use the cards.								
to invade	to invade							
weapons	weapons							
war	war							

NAME:

HISTORY: World War 2

_____ DATE:____

NAME:	DATE:
HISTORY: World War 2	
:	
	•
·	
	•
bomb	bomb
·	-
•	· · · · · · · · · · · · · · · · · · ·
•	
:	: :
:	
:	:
:	
•	:
•	•
	:
aircraft	aircraft
:	:
•	•
•	
<u></u>	<u></u>
• •	1
• •	•
• •	1
	• •
- -	· ·
· ·	worship
warship	warship
-	-
<u>.</u>	
-	-

NAME:	DATE:			
HISTORY: World War 2				
· ·	- -			
•				
•				
world	world			
. World	. World			
•				
:				
•				
•				
•				
•				
battle	battle			
	•			
•				
•				
•				
•	•			
: weapons	weapons			
•				
•				
<u> </u>	:			

NAME:	DATE:
WOTO DV 144 1 1 144 A	

Answer key

Working with words, page 8

1. b, c

Picture Sentences, page 9

b,a,b Germany invaded Poland in 1939. Hitler attacked France in 1940. German planes bombed British cities.

Odd one out, page 10

Car, friendship, USA, surrender

Key words, page 11

Europe (noun), Japan (noun) bomb (noun or verb), invade (verb)

Unscramble the letters, page 12

soldiers, harbour, Japan, bomb

Secret code: battle

Completing text, page 13

War in Europe

1939: The Germans **conquered** Poland in a swift campaign using Blitzkrieg tactics. They then partitioned Poland with the USSR.

1940: The Germans occupied Denmark, Norway, The Low Countries and France. British troops were forced to **evacuate** from Dunkirk. Later that year, a German attempt to **bomb** Britain into submission was defeated in the Battle of Britain.

1941: The Germans occupied the Balkans and then invaded the USSR (Operation Barbarossa). They captured large areas of the USSR but failed to take either Leningrad or Moscow. The severe Russian winter and Russian counter-attacks caused the Germans very heavy casualties. The Germans declared war on the USA after their allies, the Japanese, attacked the US base at Pearl Harbour.

Simple past tense: Conquered, partitioned, occupied, invaded, captured, caused, declared, attacked.

Passive form: were forced, was defeated.

Multiple Choice, page 14

1c,2b,3c,4a,5a

NAME:	DATE:

Grammar points, page 17

1. Attacked, believed, recovered, surrounded, invaded, forced.

2.

- World War 2 involved
- The war **started**
- Germany invaded
- declared war
- forces surrounded
- Germany declared war
- the war continued

3.

to achieve	achieved	to control	controlled
to negotiate	negotiated	to occupy	occupied
to declare	declared	to overthrow	overthrew
to fight	fought	to hold out	held out

Giving instructions, page 18

It's very cold in here. / Shut the window.

I'm thirsty. / Get a drink of water.

I'm going to be late for class. / Hurry up.

Today is my sister's birthday. / Buy her a present.

Word Search, page 20

CFREEDOMOUCOMMUNI \mathbf{M} YEXZZHZVXVS J MRLPACT ANSPDQBNPMCF CIVILI CASUALTI ₽ S 0 I ARTAL JΤ HEXECUTI ON UMRI H W AWGTINVASI ON VHP F P M W Υ FNEGOTI A + I2 K O DMYX PARTIS ANS WWHIХВ YMDH D R Q V S **E M P I** RELXMZ SKU VADERS YHAHCPE A C E P \mathbf{N} DEFEATYDARPDFHJ NCDG R GWYUY CUCONVOYHD CVD Z C O L O N I E S D H A T R E D K V OLDI $\mathbf{E} \mathbf{R} \mathbf{S}$ ZCP X P M I CRI В Ρ X J Y U Q O G O P E R A T I VAO OVDI NDEPENDENCE CWA BQEVACUATI ONYI WΤ DMUU S D W X Q I Z U L L W H F O R C E S MEFMJHGOVERNMENTMUPE X Q C O U N T E R A T T A C K S Y P Z E